

CANEY MILLS

SHELDON | 2,641 SQ. FT. | MODEL HOME

TWO-STORY HOME | 4-5 BEDROOMS | 2.5-3 BATHROOMS | 2 CAR GARAGE



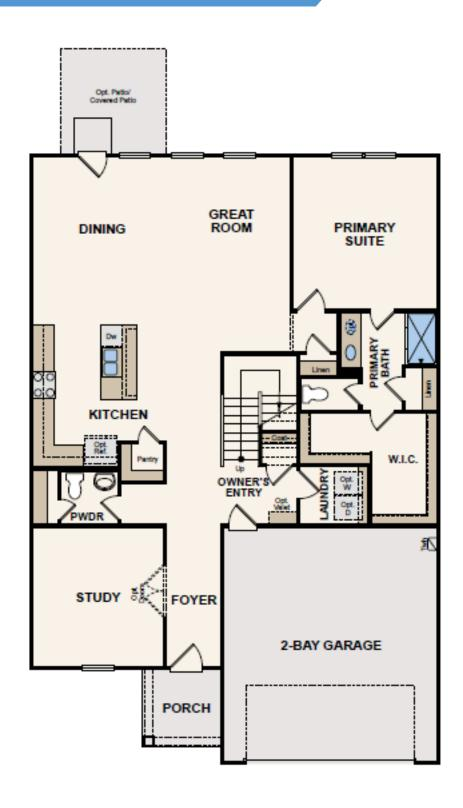
Elevation C4



Elevation D5



Floor Plans



FIRST FLOOR



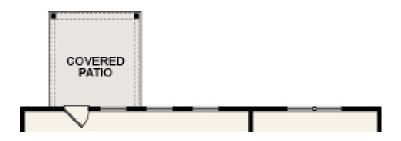




SECOND FLOOR



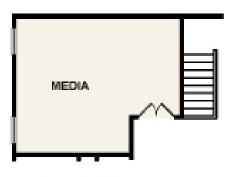
Options



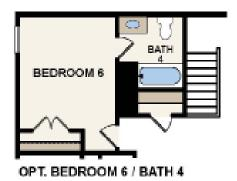
OPT. COVERED PATIO

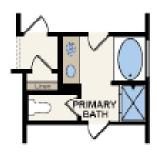


OPT. BEDROOM 5/ BATH 3



OPT. MEDIA I.L.O GAME ROOM





OPT, PRIMARY BATH

